
Alternatives to COM Automation of Classic Outlook

> Presented by Mike Wolfe of nolongerset.com



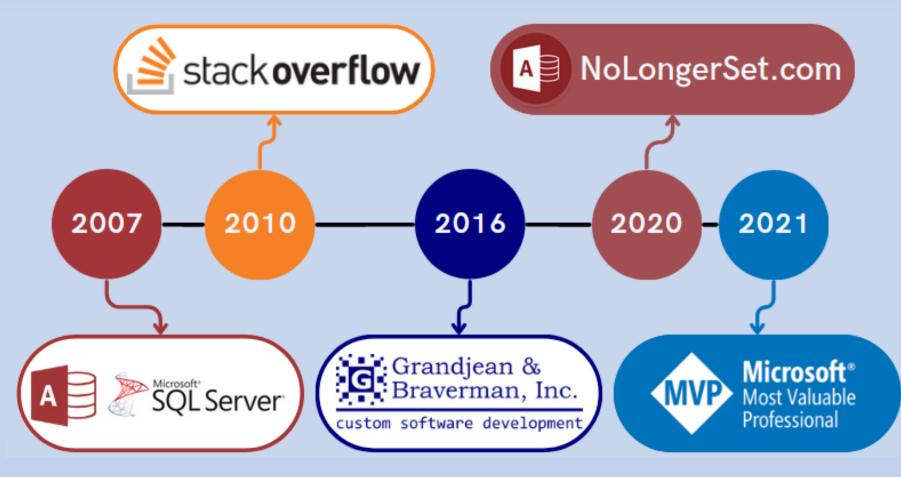






Who am I?

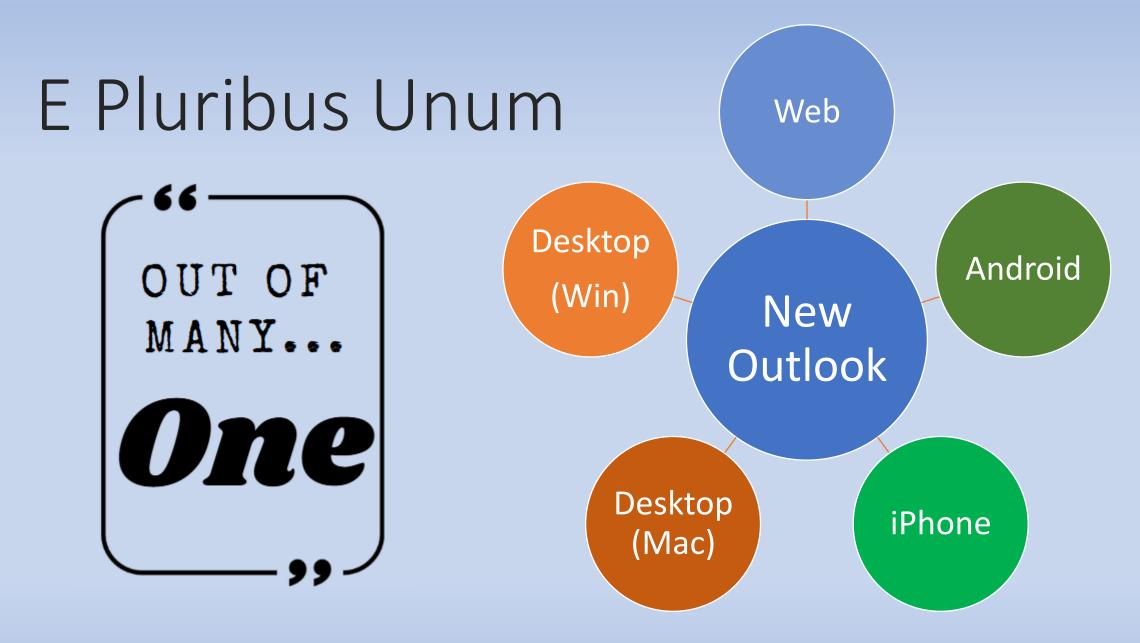
March 28, 2025







treet









New Outlook in a





V Sh

New Outlook

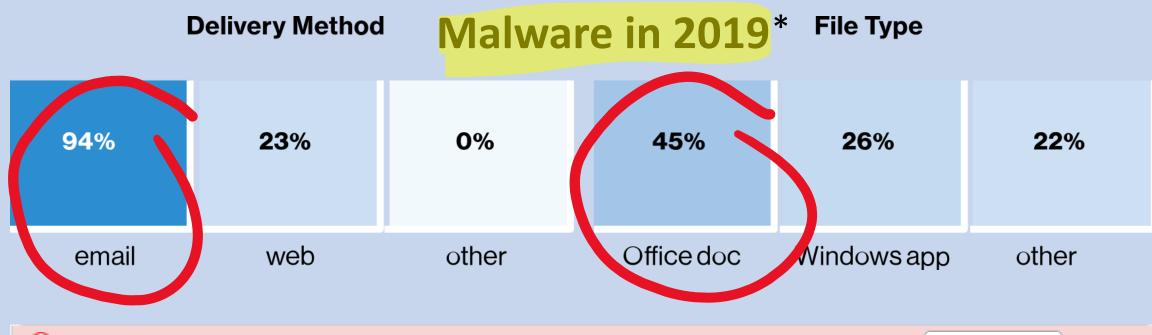






Outlook w/ VBA: Too Powerful

SECURITY WARNING Some active content has been disabled. Click for more details.



SECURITY RISK Microsoft has blocked macros from running because the source of this file is untrusted.

Learn More

Enable Content

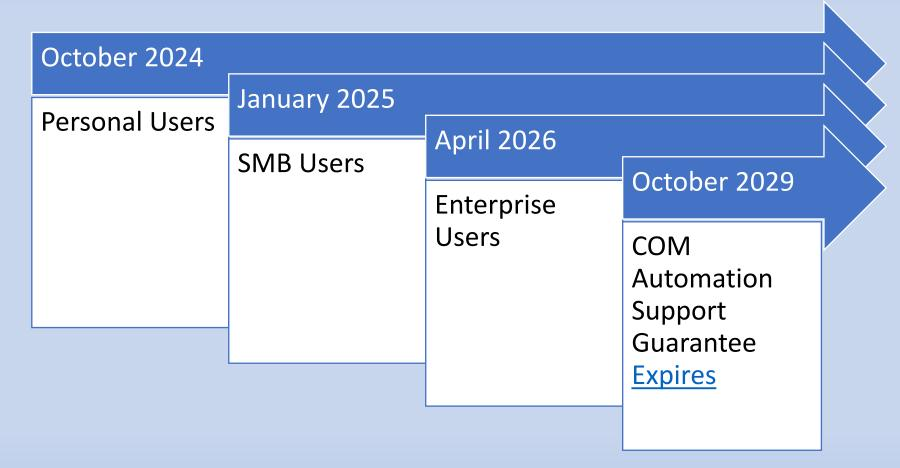
X

х

* Source: 2019 Verizon Data Breach Investigations Report (DBIR)



Rollout Timeline







Microsoft is Going "Full Send"









COM Automation Alternatives

DoCmd. SendObject

- Built-in to Access
- Simple
- Limited features
- May not work w/ New Outlook
- No email preview

Graph API

- Microsoft tech
- Powerful:
 - Calendar
 - Contacts
- Complex auth
- No email preview

RECOMMENDED

Mailgun API

• Delivery focus

- Simple auth
- Multi-customer
- Needs DNS config
- Not free
- No email preview





Custom Domain Configuration







SPF

DKIM

DMARC

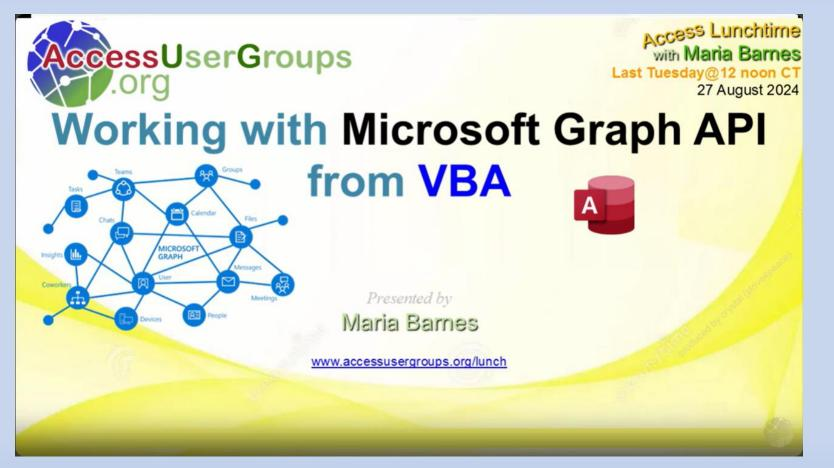


Presented by Mike Wolfe | nolongerset.com | @nolongerset





Graph API



- 15 minutes of Auth discussion
- Auth tokens expire
- Very granular permissions
- COMPLEX AUTH!!!



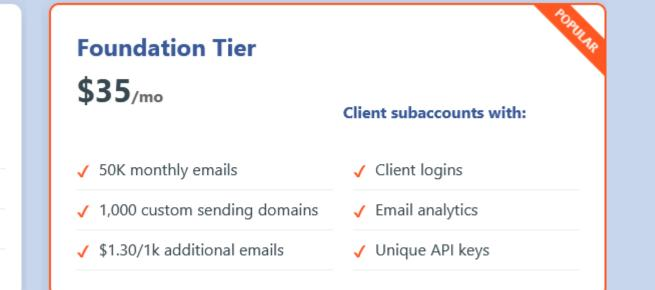
Mailgun API Service

Testing Tier \$0_{/mo}

- 🗸 100 daily emails
- ✓ 5 verified recipients
- V No expiration

Basic Tier \$15_{/mo}

- 🗸 10K monthly emails
- ✓ 1 custom sending domain
- ✓ \$1.80/1k additional emails









Mailgun API Quick Start

- Create an account
- Get an API key
- Send a test email
- <u>Sample code</u>

Sub SendEmailWithMailgun()

' Constants

Const ApiKey As String = "0123456789abcdef0123456789abcdef-012 Const Url As String = "https://api.mailgun.net/v3/sandbox01234 Const FromAddress As String = "Excited User <mailgun@sandbox01 Const ToAddress1 As String = "youremail@example.com" '<-- R Const Subject As String = "Hello" Const BodyText As String = "Testing some Mailgun awesomeness!"

' Create the HTTP request object Dim Http As Object Set Http = CreateObject("MSXML2.XMLHTTP")



' Open the request Http.Open "POST", Url, False ' Set the authentication header Http.SetRequestHeader "Authorization", "Basic " & EncodeBase64("api:" & ApiKey) ' Set the content type Http.SetRequestHeader "Content-Type", "application/x-www-form-urlencoded"

' Send the request with the POST data Http.Send PostData





NLS Mailer







Drop-in Replacement

G

Direct replacement for the Outlook object model

Seamless Migration

Modern API Support

Built-in support for Mailgun and Microsoft Graph API

Multiple Providers

WYSIWYG Preview

Rich HTML email editor with formatting toolbar

Visual Editor

Attachments Simplified

No need for manual encoding in calling code

File Handling

Complete Documentation

Full API reference with VBA examples and quick start

Developer Resources

March 28, 2025

Presented by Mike Wolfe | nolongerset.com | @nolongerset







Questions?

Links and Resources:

nolongerset.com/outlook-alt/





